
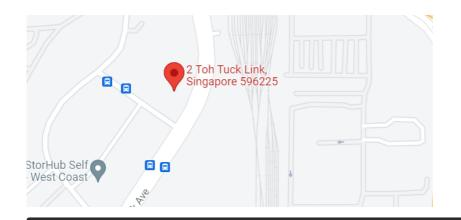
2 TOH TUCK LINK



FOR LEASE - B2 WAREHOUSE & LOGISTICS



Located within the Toh Tuck Logistics Hub is 2 Toh Tuck Link, a part 4-/part 6-storey warehouse building with a basement carpark. With its close proximity to the Toh Tuck Flyover and residential areas along Toh Guan Road, complemented with its 20 & 40-footer loading bays, it is a boon to logistics and last-mile delivery companies.



ACCESSIBILITY

- Well-served by Pan Island Expressway and Ayer Rajah Expressway
- Accessible by Jurong East MRT station along East-West line and North-South Line

BUILDING SPECIFICATIONS

Unit Size

• Ranges from 600 - 32,000 sf

Lifts

- 1 Passenger lift (900 kg)
- 2 Cargo lifts (5,000 kg)

Unit Electrical Provision

• 63 to 100 amps 3 phase

Floor Loading

- Basement car park 20.0 kN/m²
- 1st 6th storey ancillary office 2.5 kN/m²
- 1st 4th storey warehouse 15.0 kN/m²

Loading/Unloading

• 7 loading/unloading bays with dock levellers

Security

- CCTV cameras complete with digital video recorder
- 24hr security surveillance

Ceiling Height

- Basement car park 3.5 m
- 1st storey ancillary office 5.5 m
- 2nd 6th storey ancillary office 4.0 m
- 1st storey warehouse 7.4 m
- 2nd storey warehouse 6.4 m
- 3rd storey warehouse 8.0 m
- 4th storey warehouse 13.0 m

Car Parking

• 14 Lots

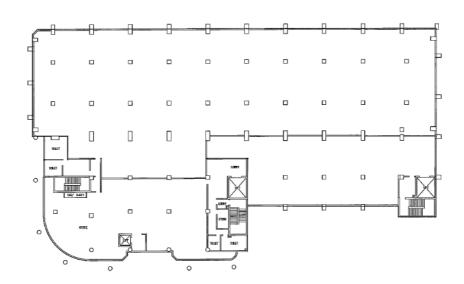
Amenities Around

· Eateries nearby

Signage

• Signage rights available to selected tenants, subject to payment of license fee

TYPICAL FLOOR PLAN



CONTACT US

+65 6580 7760 leasing@sabana.com.sg